
MILTON

TSPLOST II
Project List Adoption
May 24, 2021



TSPLOST II POTENTIAL REFERENDUM NOVEMBER 2021

MILTON EVENTS

- Project list development forum event May 11
- Project list comment form (began May 6)
- Discussion at May 17 City Council work session
- Vote on list May 24 Council meeting

COUNTY EVENTS

- Intergovernmental Agreement with all cities
- Resolution adopted by county Board of Commissioners
- Election day November 2

FUNDING ESTIMATE

- Projected \$546M
- City of Milton 6.6% (of Fulton County population)
- Tier 1 \$30.7M
- Tier 2 +\$5.4M (\$36.1M)
- Tier 3 +\$5.4M (\$41.5M)
- Collections April 2022-2027

TSPLOST Funding Scenario (rev 4/27/2021)

			TSPLOST 2022-2027	TSPLOST 2017-2022
			Projections	Expected Collections (3)
5 Year TSPLOST Program Collection Esti	mate (1) :		\$554,268,752	\$499,759,979
Less Department of Revenue Administrative Fee (1%)			(\$5,542,688)	n/a
Less Fulton County Program Management Fee (0.5%)			(\$2,771,344)	n/a
Amount Remaining for City Projects:			\$545,954,720	\$499,759,979
·		% Population		
Alpharetta	67,213	11.2%	\$61,238,265	\$55,074,226
Chattahoochee Hills	3,318	0.6%	\$3,023,055	\$2,348,768
College Park	15,159	2.5%	\$13,811,478	\$11,443,743
East Point	34,875	5.8%	\$31,774,872	\$30,635,588
Fairburn	16,768	2.8%	\$15,277,450	\$12,094,277
Hapeville	6,534	1.1%	\$5,953,176	\$5,745,232
Johns Creek	84,579	14.1%	\$77,060,557	\$72,016,168
Milton	39,587	6.6%	\$36,068,011	\$32,434,747
Mountain Park	568	0.1%	\$517,509	\$499,459
Palmetto	4,851	0.8%	\$4,419,782	\$3,798,117
Roswell	94,763	15.8%	\$86,339,276	\$81,661,657
Sandy Springs	109,452	18.3%	\$99,722,533	\$91,057,245
South Fulton	99,155	16.5%	\$90,340,860	\$82,961,032
Union City	22,399	3.7%	\$20,407,896	\$17,989,721
Total	599,221	100%		
Total City Program Budget			\$545,954,720	\$499,759,979

Sources:

- (1) Fulton County TSPLOST Revenue Forecast, GSU Andrew Young School, Fiscal Research Center, April 23, 2021
- (2) US Census Bureau; https://www.census.gov/data/tables/time-series/demo/popest/2010s-total-cities-and-towns.html, May 2020
- (3) Actual collections received to date plus forecasted collections through March 31, 2022



✓ PROJECT UNDERWAY

Transportation Special Purpose Local Option Sales Tax

Expected to collect \$32M for Milton


Cities implement approved project list Purposes/Projects in 3 tiers

- 0.6 Miles Widening
- 0.2 Miles New Roadway
- 3 Miles of Sidewalk/Trail
- 6 Roundabouts
- 2 Turn Lanes
- 3 Intersections TBD
- 1 Bridge

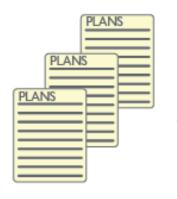
Purpose/Projects	TSPLOST Purpose Cost
MILTON TIER 1 PURPOSES/PROJECTS	
Congestion Relief	\$9,540,000
✓ Morris Road Widening PHASE COMPLETE Windward Parkway	
NE Crabapple Connector COMPLETE	
Operations and Safety	\$16,900,000
✓ Hopewell Road at Bethany Bend/Way Intersection Improvements	¥,,
Freemanville Road at Birmingham Rd Intersection Improvements	
Charlotte Road at Mayfield Road Intersection Improvements	1PLETE
Hopewell Road at Thompson Road/South Thompson Road Intersection Improvements	
✓ Hopewell Road at Hamby Road Intersection Improvements	
SR 140/Arnold Mill Rd at Green Road Intersection Improvements	
Bridges	\$1,610,000
Birmingham Road Middle Bridge	** ***
Pedestrian / Bike Improvements	\$3,372,490
✓ Pedestrian Improvements PHASE COMPLETE	
TIER 1 TOTAL PURPOSE COSTS	\$31,422,490
MILTON TIER 2 PURPOSES/PROJECTS	
Operations and Safety	\$3,445,145
✓ Bethany Road at Providence Road Intersection Improvements	
✓ Freemanville Road at Redd Road Intersection Improvements	
Pedestrian / Bike Improvements	\$2,100,000
Pedestrian Improvements	
TIER 2 TOTAL PURPOSE COSTS	\$5,545,145
MILTON TIER 3 PURPOSES/PROJECTS	
Maintenance and Safety	\$3,000,000
Road Paving and Reconstruction	
Quick Response	\$775,160
Bridges	\$791,865
Bridge Repair and Replacement	¢1 000 000
Pedestrian / Bike Improvements Pedestrian Improvements	\$1,000,000
redestrian improvements	And the second s
TIER 3 TOTAL PURPOSE COSTS	\$5,567,025
TOTAL MILTON COSTS - ALL PURPOSES FOR TIERS 1-3	\$42,534,660

PLANNING FOR PROJECTS























Project List
Development
Forum & Public
Comments

STRATEGIC PLAN & TSPLOST PROJECT TYPES



Implement a transportation infrastructure that meets current needs, accounts for future growth, and allows residents to traverse Milton in a calm, safe, efficient manner

OBJECTIVES:

- 1. Alleviate traffic congestion to reduce travel time and traffic speed throughout Milton
- 2. Improve conditions for walking and cycling throughout the city



OPERATIONS & SAFETY
Turn Lanes, Signals, Roundabouts



PEDESTRIAN/BIKE

Sidewalks, Trails, Bike Accommodations



BRIDGES

Repair, Replacement, Improvements



QUICK RESPONSE

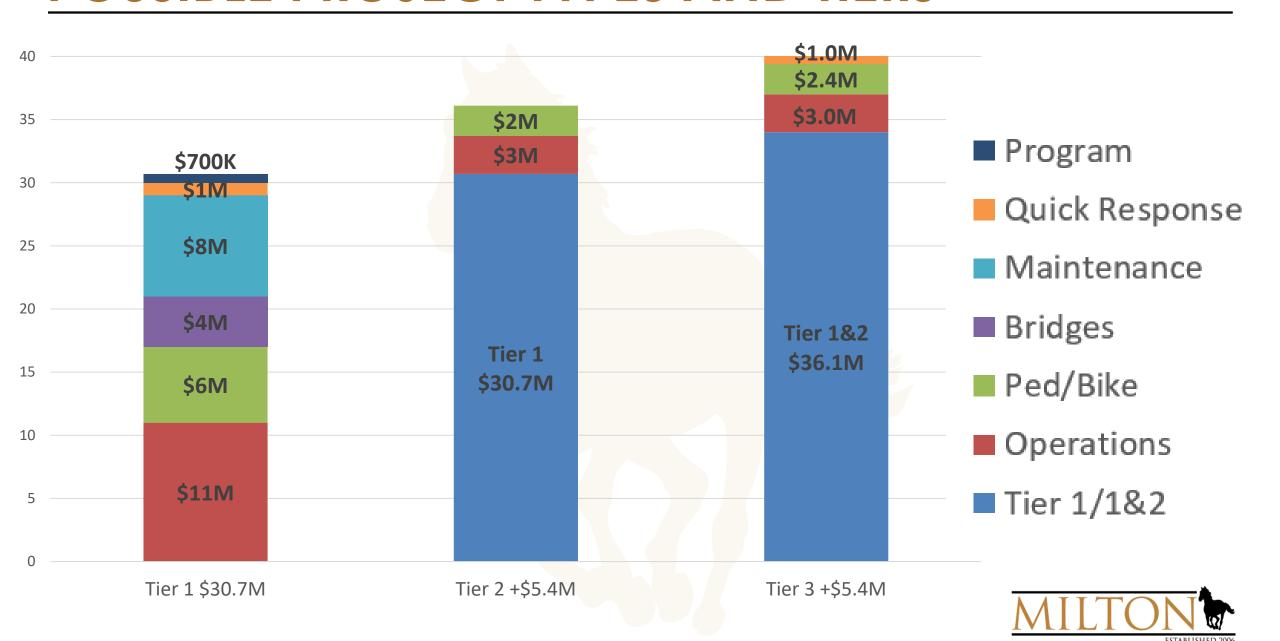
Minor Improvements



MAINTENANCE & SAFETY

Paving, Shoulder Widening

POSSIBLE PROJECT TYPES AND TIERS



POSSIBLE PROJECT LIST BY TIER AND BUDGET

I OSSIBLE I KOSECI LISI DI IILK AND DODOLI						
Tier 1 Projects	\$30,657,809 Budget	Tier 2 Projects	\$5,410,202 Budge			
Operations and Safety	\$11,000,000	Operations and Safety	\$3,000,000			
Cox Road Intersection Improvements	\$5,000,000	Pedestrian/Bike Improvements	\$2,410,202			
Intersection Efficiency	\$3,000,000					
Intersection Safety	\$3,000,000	Tier 3 Projects	\$5,410,202 Budge			
Pedestrian/Bike Improvements	\$6,000,000	Operations and Safety	\$2,000,000			
Bike Accommodations	\$2,000,000	Pedestrian/Bike Improvements	\$2,410,202			
Pedestrian Enhancements/Streetscape	\$1,000,000	Quick Response	\$1,000,000			
Community Trail Prioritization	\$3,000,000					
Bridges	\$4,000,000					
Maintenance and Safety	\$8,000,000					
Paving	\$5,000,000					
Local Road Safety	\$3,000,000					

\$1,000,000

\$657,809

Quick Response

Program Management



NEXT STEPS



Project list consideration for adoption



Submit project list to Fulton County



Project list included in IGA



Council consideration of IGA in July 2021



MILTON

Thank you! www.cityofmiltonga.us/tsplost

